

Front Doors RD67





The front door is a key element of the house façade. Every day you see, you touch, and use it. Consequently, the door must be:

- safe;
- energy saving;
- matching the exterior;
- maintenance-free;
- have a good appearance.

We offer a wide range of made-to-measure front doors with numerous design choices including the possibility to create your individual design.

The latest technologies combined with the perfect design result in outstanding appearance and performance.

In this brochure, You can review basic door models, designs, and options.

"Ryterna Entry" is a part of the "Ryterna Group" supplying doors to the European market since 1993. Having branches all over Europe and our own transport fleet we can provide the shortest possible lead times. Trying to go green as much as possible we implement sustainability and circular economy principles so our customers could be sure they will get quality and environment-friendly products.

www.ryternaentry.com www.ryternaentry.doorconfigurator.com





Designs	4
Features	22
Colours	25
Side & Top Elements	26
Handles	28
Accessories	29
Locking Systems	30
Standard Designs	32





Design 108* Outside colour RAL8017 Handle **H45S-800** Escutcheon ESC-1 Applique Stainless metal Glazing Clear SGC

*Custom



Matching Design























Design 120 Outside colour RAL9016 Handle H45R-800 Escutcheon ESC-2 Glazing Tinted SGT Applique Stainless metal

Design **123** Outside colour **RAL7016** Handle **H45R-800** Escutcheon **ESC-2** Glazing **Matt SGM** Applique **Stainless metal**



Design117Outside colourGolden OakHandleH45R-500EscutcheonESC-1GlazingClear SGCAppliqueStainless metal

Design 110 Outside colour **Old Oak** Handle **HLA** Glazing Applique **Clear SGC Stainless metal**

Design 106 Outside colour RAL9016 Handle H45R-500 Escutcheon ESC-2 Applique Stainless metal






RD67 frame is made of composite aluminium profiles with 24 mm thick thermal break. Leaf is 67 mm thick with double steel skin filled with freon free PU foam.

All windows and sidelights are triple glazed with safety glass. You can choose clear, obscure, opaque or tinted glazing options. Etched effect custom glazing available on request.







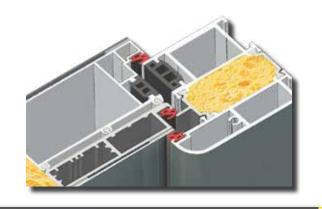


Door Leaf Structure

- 1 Polyurethane foam
- 2 Cold rolled steel
- **3** Hot dip galvanisation
- 4 Chemical treatment
- **5** Powder coated

Door Sealing

Triple rubber sealing contour provides perfect insulation. D-shape silicone rubber is not ageing or shrinking therefore door insulation does not change during a lifetime.



Hinges

Hinges are strong enough to support doors weighing up to 90 kg weight. Allow door to open up 180°. Hinge diameter 18 mm. Adjustible in three directions:

- Vertically +/- 3 mm;
- Horizontally +/- 3 mm;
- Sealing pressure +/- 1.0 mm.





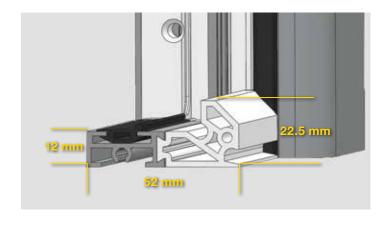
Dr. Hahn



Threshold

Heavy duty durable aluminium and PVC composite threshold profile perfectly seals bottom of the door protecting your home from drafts, moisture, dust and insects.





Dimensions

Threshold height is 12 mm on the inside and 22.5 mm on the outside.

Door Leaf Glazing

Triple glazed windows on door leafs. Safety glass P4A outside and inside.








Standard RAL Colours

Wood Images



RAL 7016 Gloss 20%



Golden Oak







RAL 8017 Gloss 20%



RAL 9016 Gloss 20% Old Oak





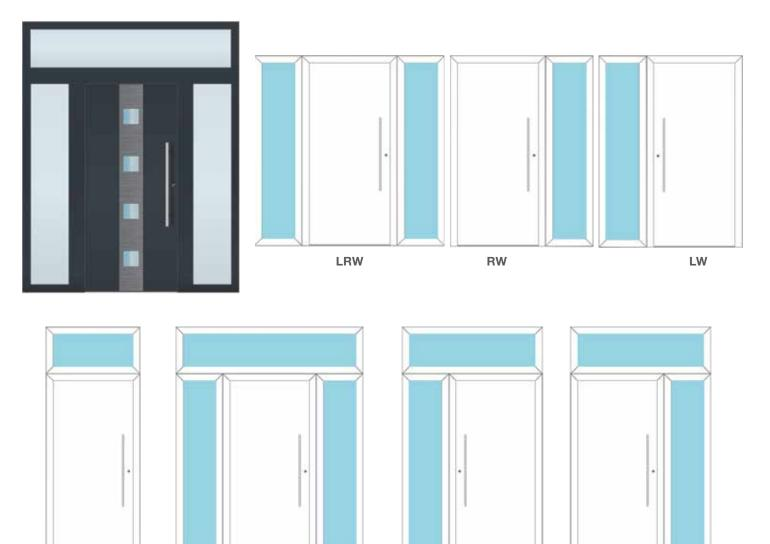
Structure painting available upon request

Anthracite TG68/80043

*Please note that colours depicted for guidance only. Please use official printed materials for accurate colour.



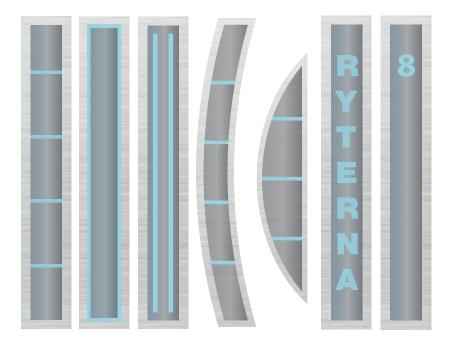
Side & Top Elements



TLRW

"Etched" Effect Glazing

тw




TLW

TRW

Side & Top Elements

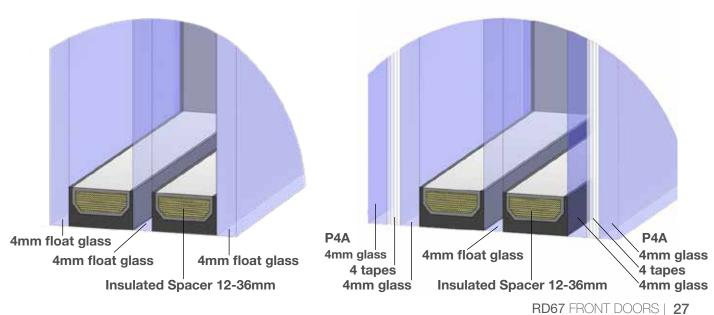


Glazing Options












Brushed Stainless Metal Handles



Lever And Knob Handles



28 | RD67 FRONT DOORS





Escutcheons

You can choose from two stainless steel escutcheons.





Lock Cylinders

WILKA lock cylinders are famous for their security and reliability.You can chose one of three safety classes: A, B or C the highest. WILKA cylinder comes with 5 keys. Additional keys are available on request.

Finger Scanners

FSC2 - can be instaled on to door leaf. The finger scanner is mounted in the wall using stainless-steel accessories (in-wall set). Finger-scanner can be controlled by app. So you can open the door with your smart-phone and enjoy all the benefits of operation via app.



FSC2

FSC3 - Secure and easy to operate Sommer finger scanners Increase key free security and convenience.

Each user can enter four separate fingerprints to control your entrance door, garage door and gates. One simple swipe opens or closes your devices as desired.

FSC4 - SIEGENIA fingerprint scanner with SI-BUS technology. Direct installation without separate control unit. With WIFI and Bluetooth chip as standard. Administration of up to 200 users or 800 features. Control via the SIEGENIA Comfort app is possible.



FSC3





Keypads

KP1 - The keypad for mounting on the wall. 3 different codes can operate 2 different relays.

KP2/KP3 - ekey Integra keypads are secure and easy to operate. Up to 99 individual users.

The Keypad can be installed on door leaf or on the wall.

KP4 - SIEGENIA keypad with SI-BUS technology. Direct installation without separate control unit. With WIFI and Bluetooth chip as standard. Administration of up to 200 users or 800 features. Control via the SIEGENIA Comfort app is possible.

KP5 - ENTRAcode+ access is secured by means of a numeric code. The code consists of 4 to 8 digits, as desired, and can be set individually.



KP1

KP2



Locks

KFV locks are made from high-quality materials with precise workmanship. Hi-tech mechanics ensure reliable, precise and easy operation. Lots of options starting from the simplest 3 point lock up to sophisticated 5 point lock.



L3P - 3 points multiple lock. Main lock deadbolt and hook bolts operated by the key.

L5P - 5 points multiple lock. Two round latch bolts lock the leaf on closure automatically and opens by the key. Deadbolt and hook bolts operated by the key.

L3P+D&N - day & night. 3 point multi-point lock with option to temporary disable self-locking. Main deadbolt and hook bolts operated by the key.

L3P+D&N+EM electric - 3 points multi-point lock with electric latch and option to temporary disable self-locking. Main lock deadbolt and hook bolts operated by the key.

L5PMA electric - 5 points multi-point lock. Round latch and hook bolts lock the leaf on closure automatically. Deadbolt operated by the key only. If deadbolt is engaged automatic unlocking is disabled. All latches open by electric drive when turning the key or pressing lever handle. Lock can be connected to finger-scanner or keypad (optional). Not compatible with lever handle from outside, pull handle only.

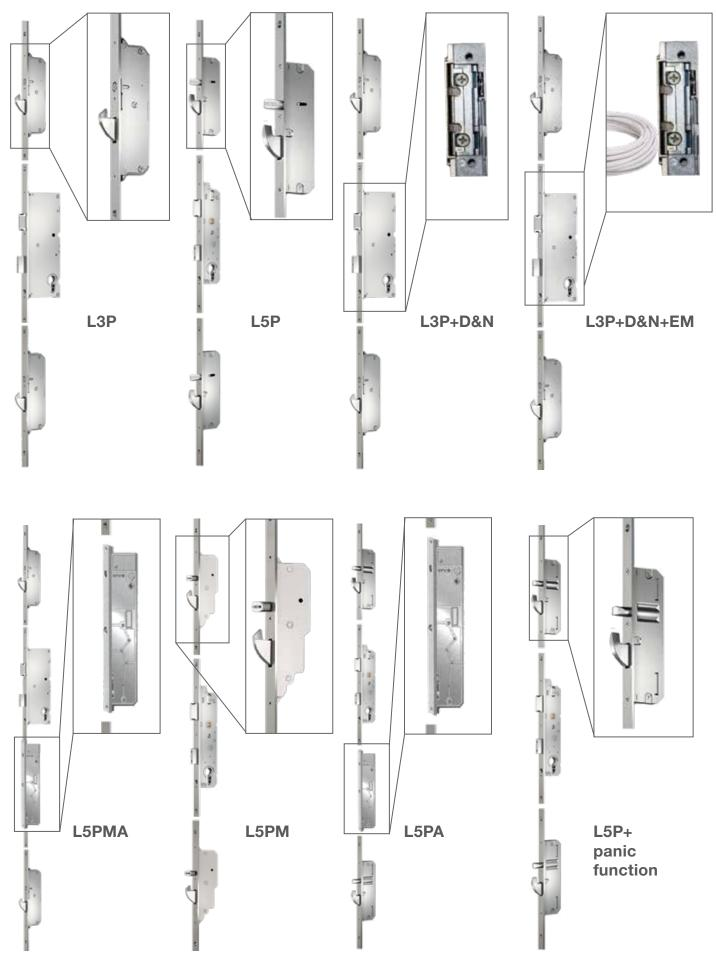
L5PM without electric motor - 5 points multi-point lock. Round latch and hook bolts lock the leaf on closure automatically. Deadbolt operated by the key only. All latches and deadbolt are unlocked by pressing inside handle. Not compatible with lever handle from outside, pull handle only.

L5PA electric - 5 points multi-point lock with all latches and deadbolt operated by electric drive. Locks automatically when closing the door. All latches and deadbolt open by electric drive when turning the key or pressing lever handle. Not compatible with lever handle from outside, pull handle only. Lock can be connected to finger-scanner and keypad (optional).

L5P + panic function electric - 5 points multi-point lock with all latches and deadbolt operated by electric drive. Locks automatically when closing the door. All latches and deadbolt open by electric drive when turning the key or pressing lever handle. Not compatible with lever handle from outside, pull handle only. Lock can be connected to finger-scanner and keypad (optional).

Locking Systems







Standard Designs







103





105





32 | RD67 FRONT DOORS

Standard Designs







119




121















130





132





134





Individual Design

RYTERNA	Notes
---------	-------

https://ryternaentry.doorconfigurator.com/

444

release date: 6-05-2022

www.ryternaentry.com https://ryternaentry.doorconfigurator.com